

Monday, September 18, 2017

FX Themes/Strategy/Trading Ideas - The week ahead

- On the back of disappointing US August retail sales and industrial production numbers (although the September Empire manufacturing and Michigan consumer sentiment outperformed prior expectations), the dollar still ended mixed to weaker despite a firmer UST curve (5y sector underperformed). Elsewhere, the EUR found some support after the ECB's Lautenschlaeger threw her support behind paring the asset purchase program. A day after the hawkish BOE MPC, the BOE's Vlieghe (perennial dove) also expressed his support for the change in posture at the MPC.
- On the CFTC front, large non-commercial accounts and leveraged accounts increased slightly their implied net short dollar bias in aggregate in the latest week but asset manager accounts pared their implied net short dollar bias.
- This week, central bank chatter is expected to dominate with the FOMC on Wednesday expected to take center stage. On this front, watch for the Fed's forward guidance as well as any material change to the dot plots. Subsequently, the Fed's Williams, George, and Kaplan are scheduled for appearances on Friday.
- Potential ECB rhetoric may also be potentially headline worthy, with a busy lineup of appearances this week including Praet and Draghi on Thursday while Friday sees Coeure, Draghi, and Constancio on the wires. For today, Lautenschlaeger speaks again at 1430 GMT. The BOJ MPC on Thursday is not expected to spring any surprises by watch for Kuroda's subsequent press conference. Elsewhere, RBA meeting minutes are to be released on Tuesday, while the RBA's Ellis speaks on Wednesday and Lowe appears on Thursday. Meanwhile, the BOC's Lane also speaks today (from 1815 GMT). In Asia, the CBC and the BSP are expected to stand pat on Thursday and Bank Indonesia on Friday and again, we expect little discomfort towards upside inflation risks.
- With no acute risk aversion over the weekend and with TKY away on a long weekend, expect investors to ease tentatively into the central bank-related headline risks this week. In the interim, note that markets may remain at a cross-roads with the DXY at 92.00 and the 10y UST at 2.20%. From a structural perspective, markets are expected to revert to evolving (and often contrasting) central bank dynamics and if the FOMC springs no surprises this week, expect the USD (and US rate) narrative to remain passive, with investors instead taking cues from the counterpart central banks as well as the ongoing hunt for yield instead. Pending further headline risks, the path of least resistance may continue to be one of USD vulnerability

Treasury Research & Strategy

Emmanuel Ng

+65 6530 4073

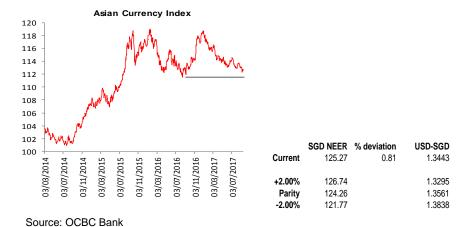
ngcyemmanuel@ocbc.com



(especially with global long-end yields outside of the US sphere climbing perceptibly into late last week).

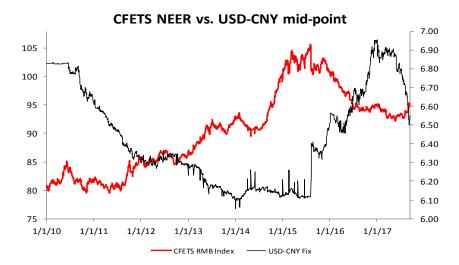
Asian FX

- On the EPFR front, implied net inflows in the Asia (excl Japan, China) increased in the latest week while net inflows into bonds dipped slightly in the same period. Meanwhile, actual reported net portfolio inflows for Asia continue to show moderation in outflow momentum for the KRW and heightened outflow pressures for the TWD. The INR continues to exhibit net flow pressures but the IDR may continue to ride higher on the back of still strong net inflows. Similarly, the THB remains significantly underpinned by recent net inflows but net inflows for the PHP remain middling. With the FXSI (FX Sentiment Index) continuing to tick lower on Friday within Risk-neutral territory, expect USD-Asia and the ACI (Asian Currency Index) to look south for a second consecutive session.
- **SGD NEER:** The SGD NEER is higher on the day at around +0.84% above its perceived parity this morning with the broad dollar on the defensive. Expect the +0.90% threshold at 1.3429 and the +1.00% threshold (1.3416) to cushion for the USD-SGD pending further moves in the basket's constituent currencies. With August NODX also surprising on the topside this morning, inherent risks towards 1.3400 may remain apparent and expect investors to fade upticks.



• CFETS RMB Index: This morning, the USD-CNY midpoint fell (less than expected again) to 6.5419 from 6.5423 last Friday. This saw the CFETS RMB Index tick incrementally higher to 94.87 from 94.86. August China monetary aggregates came in mixed but supportive new yuan loans and aggregate financing came in higher than expected. Overall, we expect relative stability in the fixings and the CFETS RMB Index as we head into the party Congress next month. In recent sessions, note also that the USD-CNY mid-points have also been set largely in line with expected parameters.

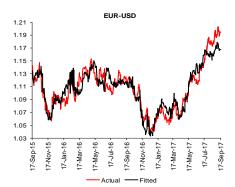




Source: OCBC Bank, Bloomberg



G7



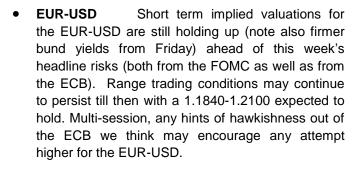
USD-JPY

Source: OCBC Bank

113

108

103

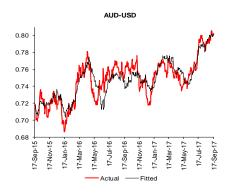


17-Jul-17 |

17-May-17

• USD-JPY Chatter about a snap elections have not materially shifted the markets as yet and the continued improvement in global risk appetite levels may continue to undermine the JPY. Short term implied valuations for the USD-JPY have also firmed, with the USD-JPY expected to base build off the 111.00 floor in the interim. Expect initial resistance at 111.60.

Source: OCBC Bank



• AUD-USD Similarly, short term implied valuations for the AUD-USD continue to attempt to float higher and resist downside dips. Ahead of the RBA minutes tomorrow, the 0.8000 (and subsequently, 0.7985) neighborhood may continue to cushion dips in the pair.

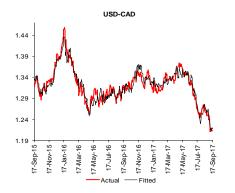
Source: OCBC Bank



Source: OCBC Bank

• GBP-USD The GBP may continue to derive intrinsic support after last week's BOE MPC outcome and hawkish comments from Vlieghe last Friday (note surging 10y gilt yields). Prior GBP bears may finally pull chocks and tilt towards a firmer GBP (for now), with short term implied valuations also jumping in recent sessions. Expect the dead space at 1.3600-1.3680 to see some pause in terms of a consolidation pending further headline risks.

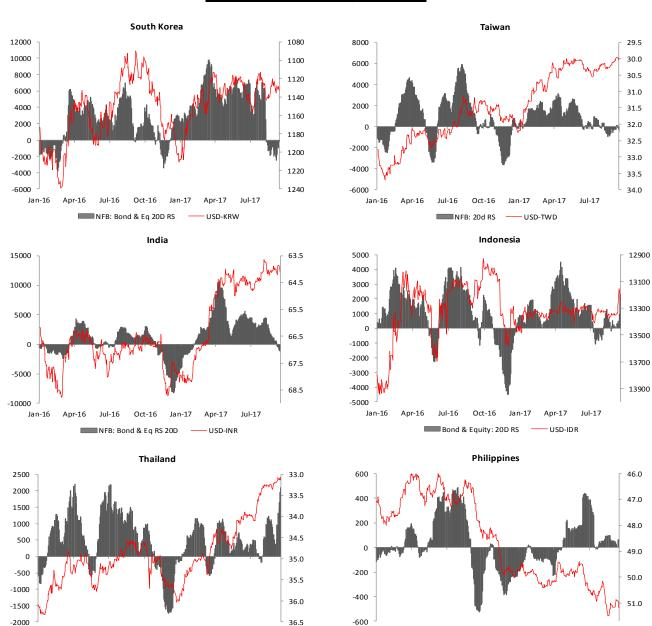




• USD-CAD Short term implied valuations for the USD-CAD continue to be whittled lower in the current environment. As such, the pair may abstain from a breach of 1.2260, with our preference to position for 1.2060 instead on ay upticks. Given the BOC's current demeanor, expect investors to be asymmetrically biased towards any hawkish surprises from the BOC of the Canadian data feed.

Source: OCBC Bank

USD-Asia VS. Net Capital Flows



Jul-16

Oct-16

■Net bond & equity WTD RS20

Jan-17

Apr-17

Jul-17

Jan-16

Jul-17

Oct-16

■NFB: RS20

Jan-17

Apr-17

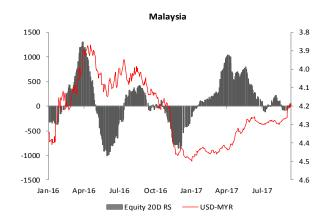
USD-PHP

Jan-16

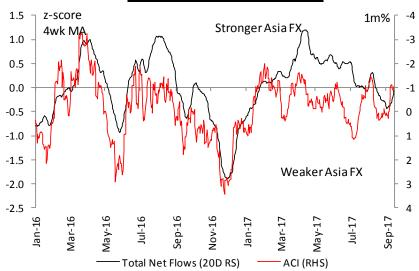
Apr-16

Jul-16

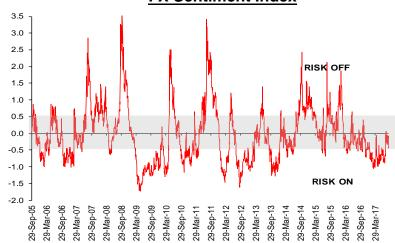




ACI VS. Net Capital Flows



FX Sentiment Index



Source: OCBC Bank



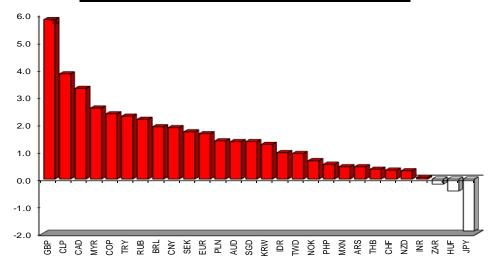
	1M Correlation Matrix											
Security	DXY	USGG10	CNY	SPX	MSELCA	CRY	JPY	CL1	VIX	ITRXEX	CNH	EUR
DXY	1	0.582	0.827	-0.514	-0.393	-0.689	0.097	-0.382	0.256	0.693	0.832	-0.936
SGD	0.95	0.516	0.84	-0.623	-0.484	-0.794	0.042	-0.561	0.341	0.781	0.851	-0.846
TWD	0.861	0.483	0.952	-0.743	-0.59	-0.823	-0.106	-0.463	0.468	0.864	0.951	-0.746
CNH	0.832	0.572	0.994	-0.688	-0.454	-0.858	0.02	-0.476	0.399	0.821	1	-0.732
CNY	0.827	0.603	1	-0.665	-0.409	-0.84	0.094	-0.429	0.378	0.795	0.994	-0.729
CAD	0.811	0.315	0.831	-0.763	-0.601	-0.885	-0.069	-0.719	0.416	0.888	0.842	-0.62
THB	0.81	0.355	0.881	-0.767	-0.528	-0.788	-0.218	-0.476	0.512	0.84	0.881	-0.694
MYR	0.801	0.208	0.837	-0.885	-0.75	-0.865	-0.308	-0.66	0.652	0.948	0.846	-0.617
CHF	0.758	0.811	0.601	0.041	0.151	-0.31	0.611	0.028	-0.201	0.207	0.579	-0.843
CCN12M	0.686	0.172	0.706	-0.737	-0.639	-0.569	-0.159	-0.345	0.445	0.75	0.713	-0.534
IDR	0.672	0.029	0.601	-0.8	-0.743	-0.622	-0.233	-0.449	0.541	0.803	0.621	-0.476
USGG10	0.582	1	0.603	0.087	0.241	-0.305	0.672	0.045	-0.27	0.102	0.572	-0.637
PHP	0.46	0.481	0.518	-0.139	-0.162	-0.302	0.529	0.096	-0.113	0.347	0.456	-0.488
INR	0.417	0.353	0.295	-0.08	-0.153	-0.01	0.218	0.438	0.175	0.147	0.276	-0.527
KRW	0.133	0.136	0.059	-0.008	-0.221	0.127	-0.111	0.508	0.35	0.027	0.056	-0.331
JPY	0.097	0.672	0.094	0.561	0.628	0.156	1	0.268	-0.736	-0.354	0.02	-0.172
NZD	-0.24	0.171	0.192	-0.064	-0.035	-0.138	-0.001	0.204	0.292	0.059	0.147	0.126
GBP	-0.715	-0.014	-0.628	0.836	0.748	0.803	0.473	0.722	-0.544	-0.874	-0.627	0.506
AUD	-0.917	-0.545	-0.866	0.598	0.406	0.803	-0.152	0.51	-0.268	-0.769	-0.871	0.779
EUR	-0.936	-0.637	-0.729	0.334	0.265	0.502	-0.172	0.137	-0.227	-0.524	-0.732	1

Source: Bloomberg

Immediate technical support and resistance levels									
	S2	S1	Current	R1	R2				
EUR-USD	1.1777	1.1900	1.1947	1.2000	1.2049				
GBP-USD	1.3500	1.3543	1.3596	1.3600	1.3616				
AUD-USD	0.7924	0.8000	0.8029	0.8067	0.8100				
NZD-USD	0.7310	0.7318	0.7327	0.7371	0.7400				
USD-CAD	1.2062	1.2100	1.2178	1.2200	1.2510				
USD-JPY	110.80	111.00	111.21	111.33	112.00				
USD-SGD	1.3383	1.3400	1.3439	1.3500	1.3585				
EUR-SGD	1.5999	1.6000	1.6055	1.6100	1.6209				
JPY-SGD	1.2000	1.2074	1.2083	1.2100	1.2121				
GBP-SGD	1.8178	1.8200	1.8271	1.8300	1.8315				
AUD-SGD	1.0723	1.0763	1.0790	1.0800	1.0817				
Gold	1282.41	1300.00	1318.80	1354.63	1358.50				
Silver	17.16	17.60	17.61	17.70	18.16				
Crude	48.02	49.90	49.91	50.00	50.39				


Source: OCBC Bank

FX performance: 1-month change agst USD



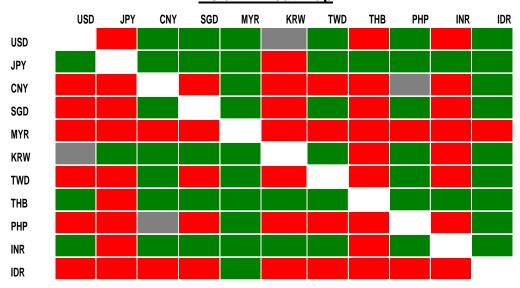
Source: Bloomberg





Source: OCBC Bank

Asia FX Heat Map



Source: OCBC Bank



FX Trade Ideas

	Inception		B/S	Currency	Spot	Target S	top/Trailing Stop	Rationale	
	TACTICAL								
1	11-Sep-17		s	USD-CAD	1.2128	1.1850	1.2270	Support from earlier than expected BOC rate hike, inherent USD vulnerability	
2	12-Sep-17		s	USD-SGD	1.3447	1.3315	1.3525	Fade the USD relief rally, prepare for renewed interest towards EM/Asia	
	STRUCTURA	\L						,	
3	09-May-17		В	GBP-USD	1.2927	1.3700	1.2535	USD skepticism, UK snap elections, positioning overhang, hawkish	
4	20-Jul-17			Bullish 2M 1X Spot ref: 0.79 Exp: 21/09/17	15; Strikes: 0).7909, 0.81	More positive than expected RBA minutes, supportive data, weak USD		
5	22-Aug-17			Bearish 2M 1 Spot ref: 109. Exp: 20/10/17	31; Strikes: 1	09.00, 106.	Underwhelming data feed, gradualist Fed, potential negative US political baggage		
6	29-Aug-17			Bearish 2M 1 Spot ref: 1.35 Exp: 27/10/17	19; Strikes: 1	.3511, 1.33	Vunerable USD, prevailing positivity towards carry, EM/Asia		
	RECENTLY (CLOSED TRAD	E IDEA	S					
	Inception	Close	B/S	Currency	Spot		Close	Rationale	P/L (
1	04-Jul-17	16-Aug-17	В	EUR-USD	1.1346		1.1741	Draghi's change of stance in late June may further fuel the EUR	+3.1
2	01-Aug-17	04-Sep-17	s	USD-JPY	110.18		109.79	No surprises expected from Fed- speak after the last FOMC	+0.1
3	16-Aug-17	05-Sep-17	s	GBP-USD	1.2888		1.3035	Doused hawkish BOE expectations, space for a USD capitulation	-1.0
4	12-Jul-17	08-Sep-17		Bullish 2M 1X Spot ref: 1.14 Exp: 12/09/17	55; Strikes: 1	.1492, 1.17	ECB transitioning to neutral, Fed wavering	+0.0	
5	12-Jul-17	08-Sep-17		Bearish 2M 1 Spot ref: 1.26 Exp: 15/09/17	64; Strikes: 1	.2653, 1.24	Hawkish BOC being increasingly +0.0 priced in		
6	07-Sep-17	12-Sep-17	s	USD-JPY	109.01		110.15	Suppressed UST yields, dovish Fed rhetoric, geopolitical risks	-1.0
7	13-Sep-17	13-Sep-17	В	GBP-USD	1.3325		1.3200	Hotter than expected Aug core CPI/PPI, hawkish expectations ahead of BOE MPC	-0.9
T							_	Jan-Sep*** 2017 Return	+6.

Source: OCBC Bank



This publication is solely for information purposes only and may not be published, circulated, reproduced or distributed in whole or in part to any other person without our prior written consent. This publication should not be construed as an offer or solicitation for the subscription, purchase or sale of the securities/instruments mentioned herein. Any forecast on the economy, stock market, bond market and economic trends of the markets provided is not necessarily indicative of the future or likely performance of the securities/instruments. Whilst the information contained herein has been compiled from sources believed to be reliable and we have taken all reasonable care to ensure that the information contained in this publication is not untrue or misleading at the time of publication, we cannot guarantee and we make no representation as to its accuracy or completeness, and you should not act on it without first independently verifying its contents. The securities/instruments mentioned in this publication may not be suitable for investment by all investors. Any opinion or estimate contained in this report is subject to change without notice. We have not given any consideration to and we have not made any investigation of the investment objectives, financial situation or particular needs of the recipient or any class of persons, and accordingly, no warranty whatsoever is given and no liability whatsoever is accepted for any loss arising whether directly or indirectly as a result of the recipient or any class of persons acting on such information or opinion or estimate. This publication may cover a wide range of topics and is not intended to be a comprehensive study or to provide any recommendation or advice on personal investing or financial planning. Accordingly, they should not be relied on or treated as a substitute for specific advice concerning individual situations. Please seek advice from a financial adviser regarding the suitability of any investment product taking into account your specific investment objectives, financial situation or particular needs before you make a commitment to purchase the investment product. OCBC and/or its related and affiliated corporations may at any time make markets in the securities/instruments mentioned in this publication and together with their respective directors and officers, may have or take positions in the securities/instruments mentioned in this publication and may be engaged in purchasing or selling the same for themselves or their clients, and may also perform or seek to perform broking and other investment or securities-related services for the corporations whose securities are mentioned in this publication as well as other parties generally.

Co.Reg.no.:193200032W